
How to Paint Silver and Reflective Objects: A Masterclass with Nolan Clark



How to Paint Silver and Reflective Objects (Still Life Painting with Nolan Clark Book 2) by Nolan Clark

★★★★★ 4.2 out of 5
Language : English



File size : 2848 KB
Text-to-Speech : Enabled
Enhanced typesetting : Enabled
Print length : 27 pages
Lending : Enabled
Screen Reader : Supported



: Unveiling the Secrets of Silver Still Life

Welcome to the captivating world of silver still life painting, where light dances upon metallic surfaces and reflections tantalize the eye. In this comprehensive guide, renowned artist Nolan Clark unveils the secrets to capturing the exquisite beauty of silver and reflective objects, empowering you to create masterpieces that shimmer with life.

Through his decades of experience and artistic mastery, Nolan Clark has developed an unparalleled approach to painting silver and reflective surfaces. This step-by-step guide will delve into his proven techniques, providing aspiring and experienced artists alike with invaluable insights and practical guidance.

Chapter 1: Understanding the Nature of Silver

Embark on a journey to unravel the unique characteristics of silver. From its metallic composition to its ability to reflect and absorb light, Nolan Clark meticulously analyzes the optical qualities that define silver objects. Discover how to translate these observations into your paintings, creating an authentic and visually stunning representation of this precious metal.

Chapter 2: Mastering Value and Tone

The foundation of capturing silver's distinct appearance lies in understanding the play of value and tone. Nolan Clark guides you through the intricacies of light and shadow, demonstrating how to observe and translate the subtle variations that bring depth and volume to your paintings.

Learn the secrets of creating a harmonious balance between highlights, mid-tones, and shadows. By mastering the nuances of value and tone, you will赋予your silver objects a sense of solidity and three-dimensionality that will captivate the viewer.

Chapter 3: Capturing Highlights and Reflections

Step into the realm of reflections, where light interacts with silver surfaces to create an enchanting interplay. Nolan Clark unveils his techniques for harnessing the power of highlights and reflections, bringing your paintings to life with dynamic luminosity.

Explore the use of glazing and scumbling to create ethereal reflections that mimic the behavior of light in the real world. Learn how to capture the interplay between different light sources and their impact on the appearance of silver objects.

Chapter 4: Rendering Texture and Patina

The beauty of silver lies not only in its reflective properties but also in its intricate textures and patina. Nolan Clark's meticulous approach ensures that every brushstroke captures the unique character of the object being depicted.

Discover how to create the illusion of polished, brushed, or antiqued silver by mastering the subtleties of texture and surface imperfections. Learn to convey the passage of time and the patina that adds depth and richness to silver objects.

Chapter 5: Creating Composition and Focal Point

As you paint silver and reflective objects, composition and focal point become essential elements in guiding the viewer's eye. Nolan Clark shares his insights into creating visually balanced and engaging still life compositions.

Learn the art of grouping objects to create visual interest, establish a clear focal point, and draw the viewer into the heart of your painting.

Chapter 6: Materials and Techniques for Silver Still Life

The right choice of materials and techniques can significantly enhance your ability to capture the beauty of silver. Nolan Clark provides an in-depth exploration of the essential tools, brushes, and paints for silver still life painting.

Discover the benefits and limitations of different mediums, such as oils, acrylics, and watercolors. Learn how to select the appropriate brushes to achieve specific effects and how to mix colors to create realistic silver hues.

Chapter 7: Putting It All Together: Step-by-Step Painting Demonstrations

To bring the concepts and techniques to life, Nolan Clark presents a series of step-by-step painting demonstrations. Follow along as he guides you

through the process of painting silver objects, from initial sketches to final touches.

Observe how Nolan Clark applies his principles of value, tone, reflections, and texture to create captivating still life paintings. These demonstrations will provide you with practical insights and inspire you to develop your own artistic style.

: The Art of Silver Still Life Mastery

As you complete your journey through this guide, you will have acquired the knowledge and skills necessary to paint silver and reflective objects with confidence and artistry. Nolan Clark's expert guidance will empower you to create stunning still life paintings that capture the essence of this precious metal, enriching your portfolio with works of beauty and technical excellence.

Embrace the transformative power of silver still life painting and let your creativity shine. With Nolan Clark as your mentor, you will unlock the secrets of this captivating genre and elevate your artistic practice to new heights.



How to Paint Silver and Reflective Objects (Still Life Painting with Nolan Clark Book 2) by Nolan Clark

★★★★ 4.2 out of 5

Language : English

File size : 2848 KB


Text-to-Speech : Enabled

Enhanced typesetting : Enabled

Print length : 27 pages


Lending : Enabled

Screen Reader : Supported



Unravel the Enigmatic Murders in "Pride and Premeditation: Jane Austen Murder Mysteries"

Dive into a World of Literary Intrigue Prepare to be captivated by "Pride and Premeditation: Jane Austen Murder Mysteries," a captivating...



Trauma-Focused CBT for Children and Adolescents: The Essential Guide to Healing and Resilience

Trauma is a significant life event that can have a profound impact on the physical, emotional, and mental well-being of children and adolescents....